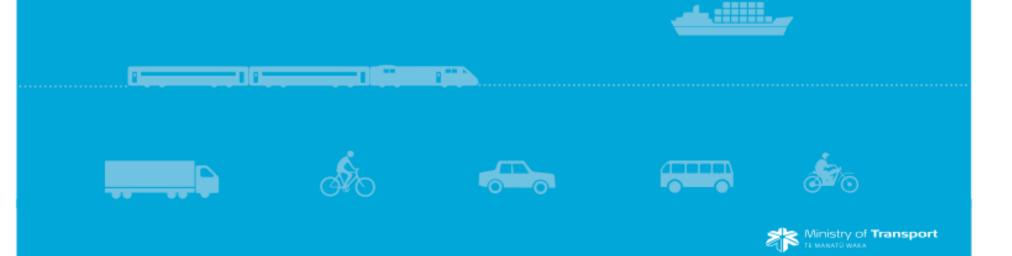
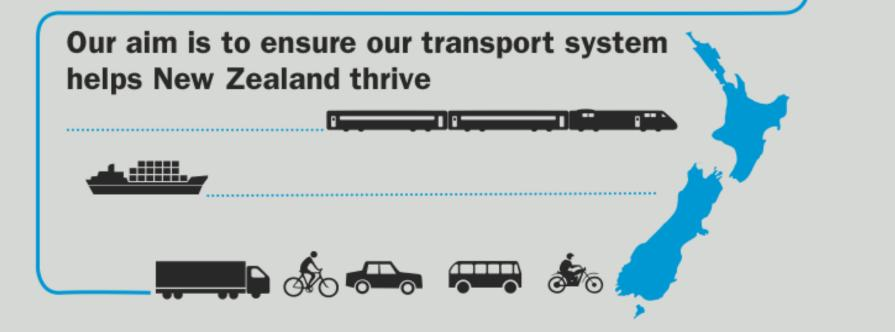
Ministry of Transport Update to the Road Controlling Forum

Andrew Jackson, Deputy Chief Executive, Ministry of Transport



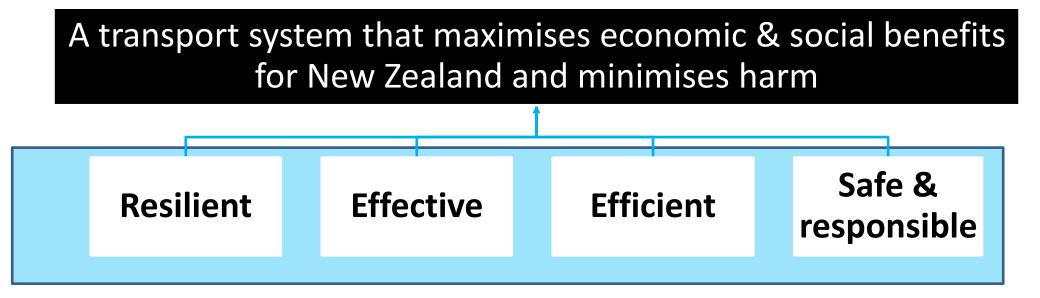
Ministry of Transport

We are the government's principal adviser on transport policy



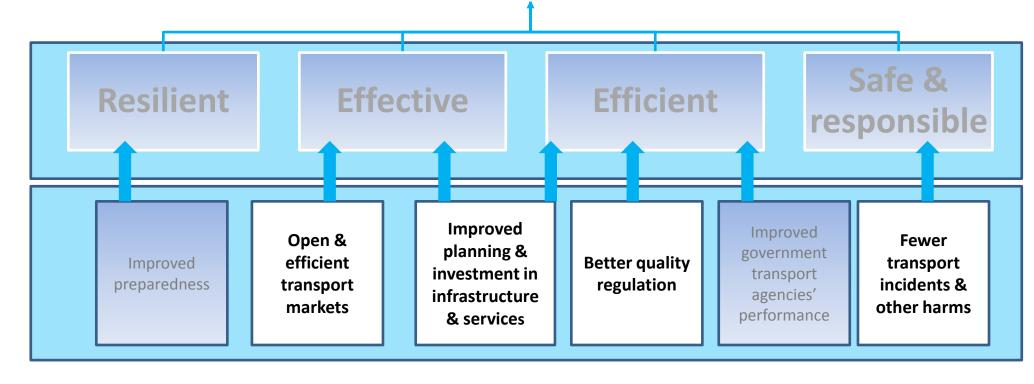


Transport's strategic framework



Transport's strategic framework

A transport system that maximises economic & social benefits for New Zealand and minimises harm




BETTER QUALITY REGULATION

Safer Journeys

- Strategic Actions
 - Develop and implement a safer speed program
 - Undertake Safe System signature projects
 - Ensure that BAC limits reflect risk
 - Accelerate the exit of unsafe vehicles

www.saferjourneys.govt.nz



BETTER QUALITY REGULATION

GPS: The funding relationship

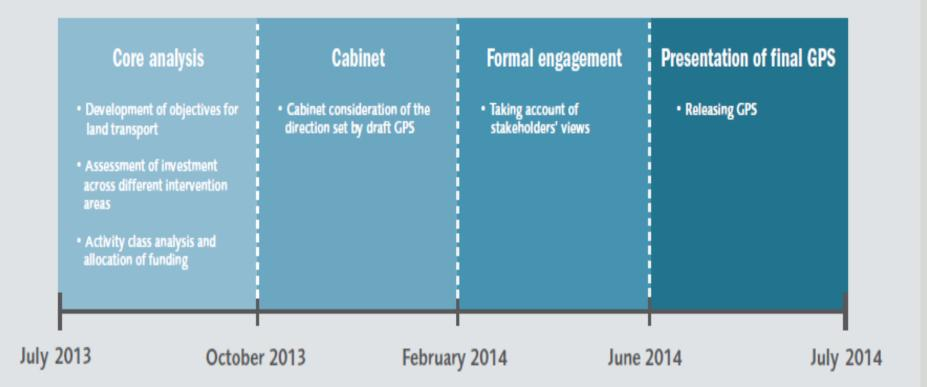
Central Government Transport Revenue \$3 billion a year (Fuel Excise Duty, Road User Charges, Motor Vehicle Licensing)				Local Government Transport Revenue \$1.5 billion a year (Rates)		
National Land Transport Fund/Programme (\$3b)				Long Term Plans		
National (\$2b) Grants (\$1b)					No grants (\$0.5b)	
Road Policing				Public Transport	 Seal extensions Street furniture 	
\$0.3 billion	\$1.7 billion	\$1.4 billion				
PatrolsCamerasAdvertising	RoNS Bypasses Traffic light control	 Roundabouts Traffic calming Traffic signage		 Contract Services Total Mobility Integrated ticketing 		

INVESTMENT IN INFRASTRUCTURE

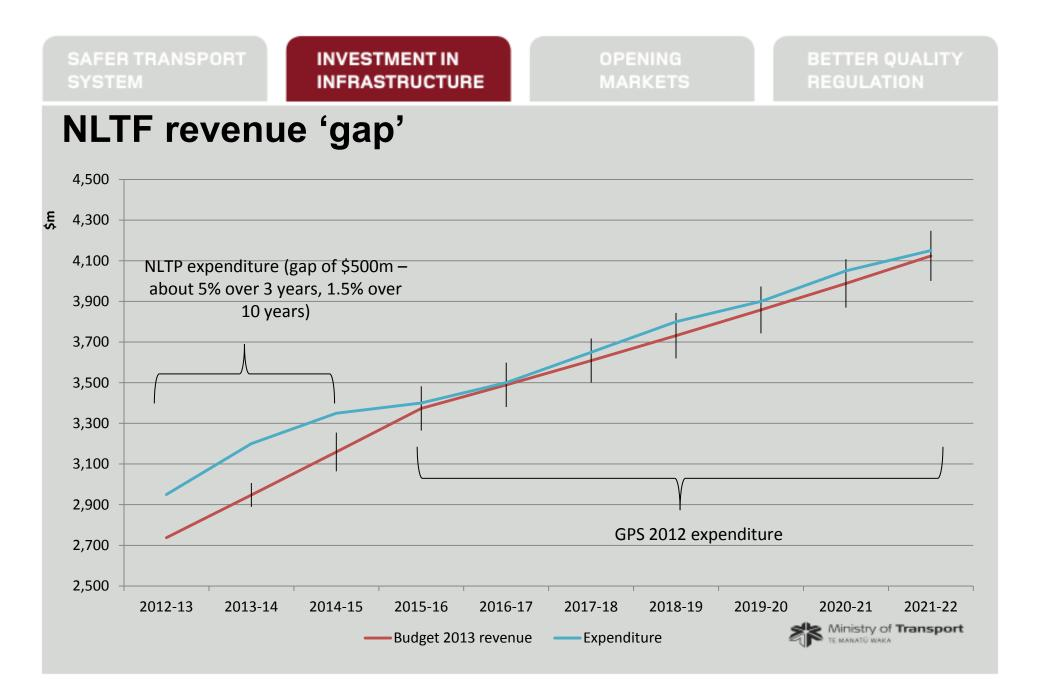
OPENING MARKETS

BETTER QUALITY REGULATION

GPS 2015



and action



OPENING MARKETS

BETTER QUALITY REGULATION

Intelligent Transport Systems (ITS) Action Plan

Action Plan timeline			
June	Conversation paper released		
July	Workshops took place and submissions on conversation paper released		
August-September	Action plan drafted		
September-October	Action Plan released for public consultation		
2014	Completed action plan released by Minister		

SAFER TRANSPORT

INVESTMENT IN INFRASTRUCTURE

OPENING MARKETS

BETTER QUALITY REGULATION

We need the right infrastructure in the right place at the right time...but there's coordination challenges




OPENING MARKETS

BETTER QUALITY REGULATION

Updating the National Freight demand Study

- Is the pivotal source of information on New Zealand's freight task
- Used in freight infrastructure investment and land use planning decisions across public and private sectors
- But 2008 Study reflects the freight task as it was in 2006/07

NATIONAL - RECHT DEMANDS STUDY
11717-1478 3328.
ing an an a second a an an a
and the state

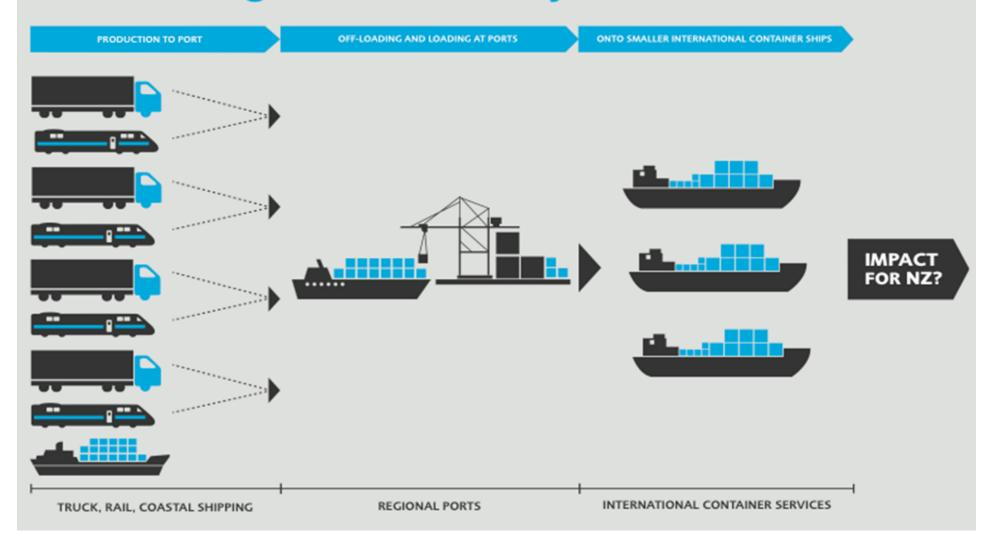


INVESTMENT IN INFRASTRUCTURE

OPENING MARKETS

BETTER QUALITY REGULATION

Future freight scenarios study: Scenario 1

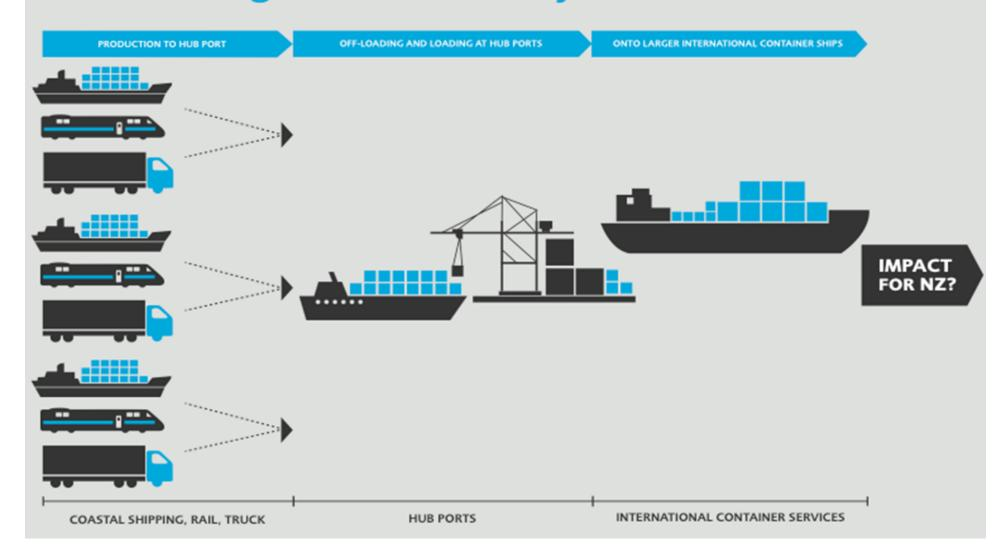


INVESTMENT IN INFRASTRUCTURE

OPENING MARKETS

BETTER QUALITY REGULATION

Future freight scenarios study: Scenario 2



INVESTMENT IN

OPENING MARKETS BETTER QUALITY REGULATION

Air connections contribute 14%

by value of New Zealand's exports Air links are important for New Zealand's future economic prosperity



INVESTMENT IN

OPENING MARKETS

BETTER QUALITY REGULATION

LTMA: the basis for decisions

Old	New
• Affordable	•Effective
Integrated	•Efficient
•Safe	•Safe
Responsive	Public interest
Sustainable	
 Assist economic development 	•GPS on land transport
 Assist safety and personal security 	
 Improve access and mobility 	
 Protect and promote public health 	
Ensure economic sustainability	
Social responsibility	
 Environmental responsibility 	
 National land transport strategy 	
 The GPS on land transport funding 	
 Regional land transport strategy 	
 Regional public transport plans 	
 National Energy Efficiency and Conservation 	
Strategy	
 Alternative land transport options 	
 Land transport options and alternatives considered 	S Ministry of
 Current priorities for land transport expenditure 	

INVESTMENT IN

OPENING MARKETS

BETTER QUALITY REGULATION

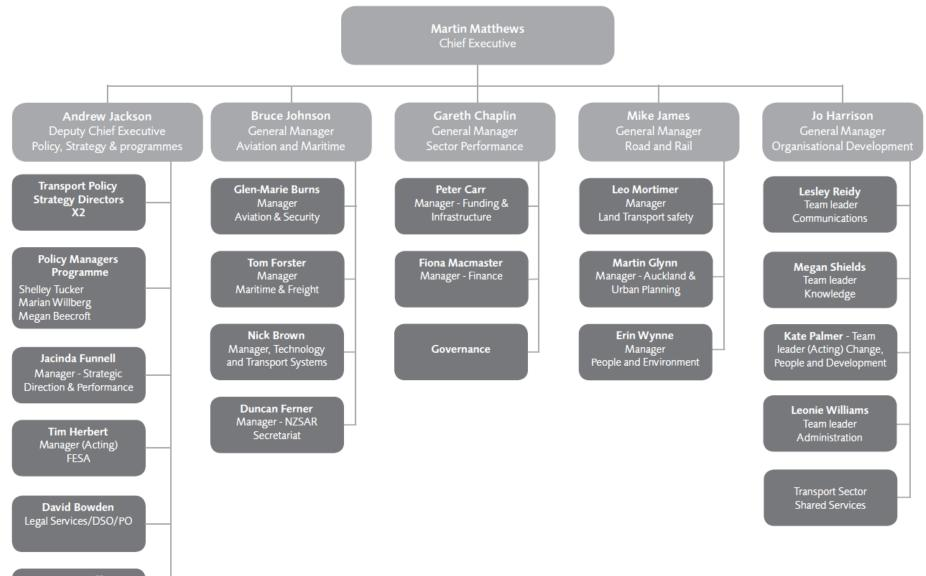
Statutory planning framework

LTMA	LGA	RMA	Administrative Policy	
Allocation of national funding	Allocation of local funding	Regulation of development effects	BGA NIP BPS	
GPS on Land Transport National Land Transport Plan		National Policy Statements National Environment Standards	National Statutory Policy	
Regional Land Transport Plans	Long Term Plans	Regional Policy Statement Regional Plans District Plans	Local Statutory Policy	ansport

Overall time table

	Quarter 1 Jul-Sept	Quarter 2 Oct-Dec	Quarter 3 Jan-Mar	Quarter 4 Apr - Jun
GPS	Analysis	Ministerial review	Final engagement	Publication
ITS	Submissions on conversation paper released	Action plan released for consultation	Completed action plan r	eleased by Minister
Future Freight Scenarios Study	Data gathering	Analysis	Publication	
National Freight demand study	Data gathering	Aggregate to provide regional flows & develop 30 year forecasts	Publication	
SAFER JOURNEYS •Safe System signature projects	Field trip to Eastern Bay of Plenty re 'proof of concept' signature project	Funding confirmed for Eastern Bay of Plenty 'proof of concept' signature project; other possible projects being explored		
 Safer speeds programme 	Literature review; Engagement with road controlling authorities/ stakeholders re optimal speeds			A speed management programme developed
•Ensure that BAC limits reflect risk	Research results re driving performance and BAC levels	Proposal to government		
 Accelerate exit of less safe vehicles 	Clarification of 'less- safe' vehicles	Engagement with key stakeholders		

Ministry of Transport - Organisational chart



Ministers office

To find out more about our work, visit www.transport.govt.nz

