

Peter Higgs
Deputy Chief Executive
Gisborne District Council
Vice President IPWEA-NZ



Come gather 'round people
Wherever you roam
And admit that the waters
Around you have grown
And accept it that soon
You'll be drenched to the bone
If your time to you is worth savin'
Then you better start swimmin' or you'll sink like a

For the

stone

times they are a-changin' 🤝



Lots Happening in Local Government

- Many Issues Focussed on Delivery of Infrastructure
- Govt's Goals of Efficiency
- Supporting Economic Development
- Better Local Govt Reforms

AND

• We Can Do a Lot Better



We can do a lot Better

- Duplication across Regions
- Re-inventing the Wheel
- Opportunities for Efficiency
- Wastage 20%
 - Scoping, Decision making, Capital,
 Maintenance, Operation, Whole-of-Life
- Are we Delivering what the Community wants?

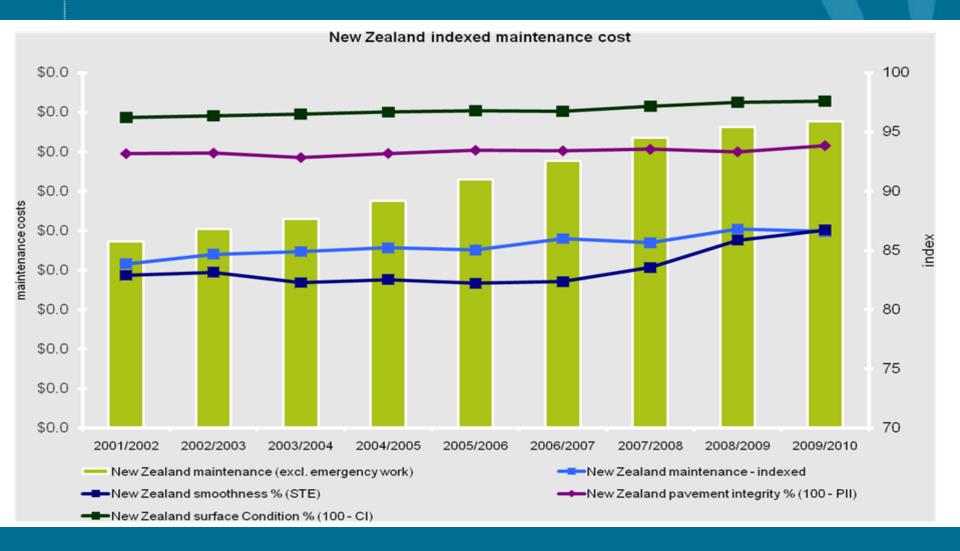


National Drivers of Change

- National Infrastructure Unit
- Road Maintenance Funding "Flat-Lined"
- Road Maintenance Task Force
- NZTA M&O Review
- Better Local Govt Reforms
- Expert Advisory Group
- Office of Auditor General



NZTA Road Maintenance Funding "Flat-Lined"



Road Maintenance Task Force

- NZTA, Local Govt, ACENZ, NZCF, RNZ
- Recommendations
- Themes
 - Collaboration
 - Procurement
 - Asset Management
 - -Standards, Specifications



Roading Sector

Road Efficiency Group (REG)

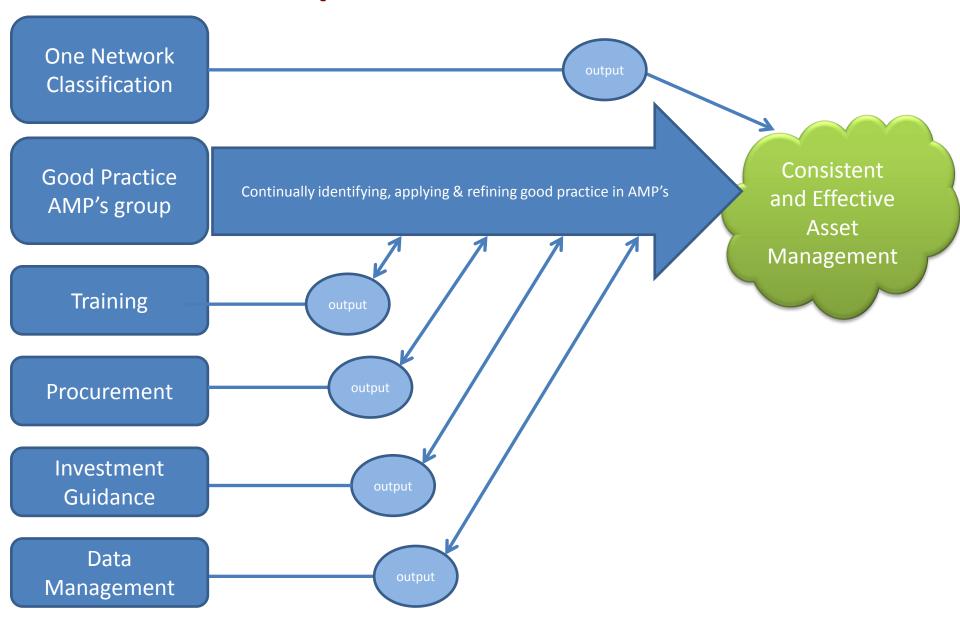
Joint Collaboration

- NZTA/Local Government

- Work Streams



Relationship between REG workstreams

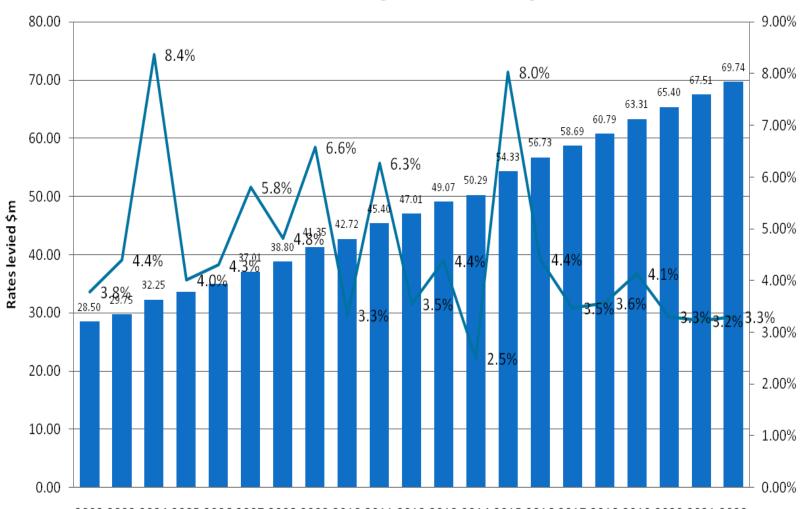


Better Local Government Reforms Local Government Act 2012

 the use of ratios, factors, or other relative terms (for example, the expenditure of a local authority in a financial year, generally, should not increase by more than the ratio of population growth multiplied by the rate of increase of the Consumers **Price Index**

Gisborne District Council

Rates Budgeted - a 20 year trend



Rates Levied

2002 2003 2004 2005 2006 2007 2008 2009 2010 2011 2012 2013 2014 2015 2016 2017 2018 2019 2020 2021 2022

Better Local Govt Reforms

Report of the

Local Government
Infrastructure Efficiency
Expert Advisory Group





Better Local Govt Reforms


Efficiency Expert Advisory Group

- Areas Relating to Infrastructure
 - Policy & Legislative Framework
 - Training, Good Practice, Sharing Expertise
 - Business Practices
 - Better Information & Transparency
 - Greater Use of Regional Solutions
- Centre of Excellence (COE)
 - IPWEA-NZ / LGNZ / NZTA



Office of Auditor General Managing Public Assets (June 2013)





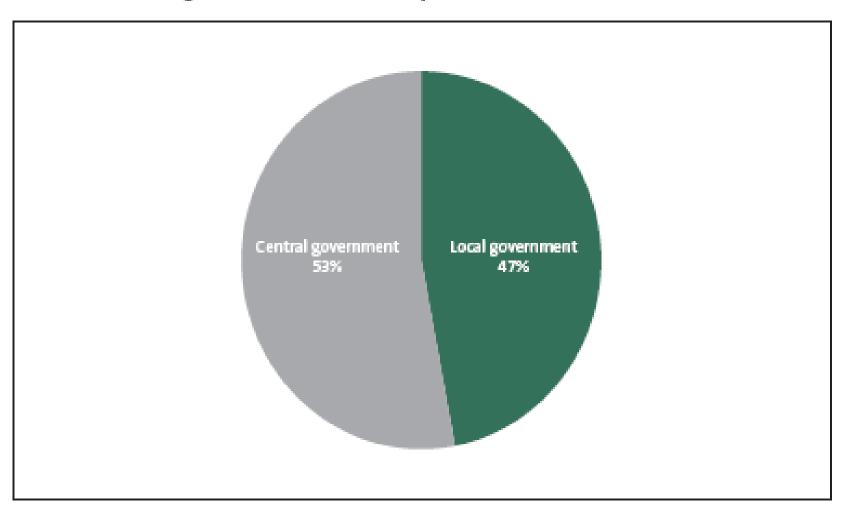


Office of Auditor General

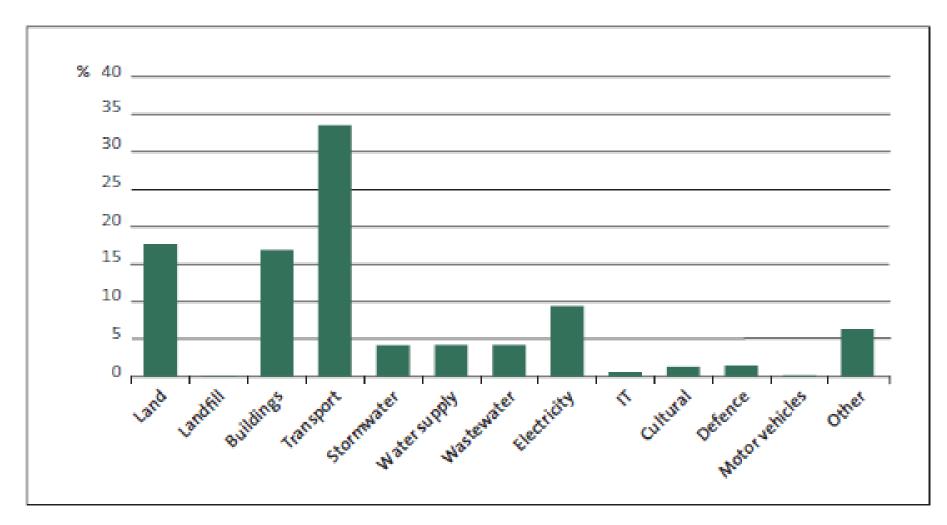
- State of Asset Management in NZ
- \$255 billion
- Only 40% Assets Managed to Plan
- 40% Not Known Whether Deferred Renewals
- 50% Had Lower Condition Ratings

Public Assets by Share

Local and central government's shares of public assets



Types of Public Assets by Value



Note: Landfill assets and motor vehicles are both less than 1% of the total assets.

Common Themes

- Areas of Focus
 - Collaboration
 - Procurement
 - Asset Management
 - -Standards & Specifications



Opportunities / Challenges

- Change of Mindset
- Local Government / NZTA
- Focus on Effective & Efficient Delivery
- Improved Asset Management
- Contractor/Consultant Involvement
- Whole-of-Life Costs
- Value for Money



Gisborne Region

Tairāwhiti Roads

A Collaboration Between

NZTA



• GDC





Tairāwhiti Roads

Aim of NZTA/GDC Collaboration

- To Provide the Best Possible Road Network,
- Working Together to Manage the Roads,
- As Part of one National, Consistent,
 Safe & Predictable Experience,
- For the Customers.

Vision for Gisborne Region Tairāwhiti Roads

- One group of skilled staff working together to manage the roads as part of one network
- Enable the best management, procurement & service efficiencies
- Provide the best financial outcomes
- Deliver Best outcomes for our Customers

NZTA Key Collaboration Requirements

- Greater level of asset management ownership;
- High level of client ownership in decision making and strategic direction;
- Performance based contract KRA's & KPI's;
- Direct relationship with the lead supplier (contractor or consultant);
- Consistent network level of service; giseon
- Consistency effective benchmarking across network & risk profile & payment mechanism;

Gisborne Region Roading review Outcomes

- Forming a Gisborne NZTA/GDC business unit
- Use the NZTA output maintenance contract model (OMC)
- Combining existing NZTA and Council contracts into two maintenance contracts.
- Bundling all activities within these two contracts.

Collaboration on Road Transport Service Delivery Gisborne District Council and NZTA Napier Business Case

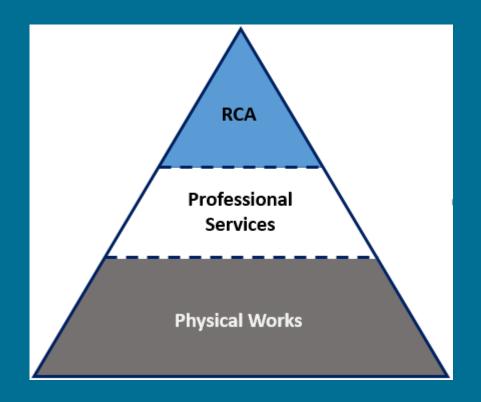






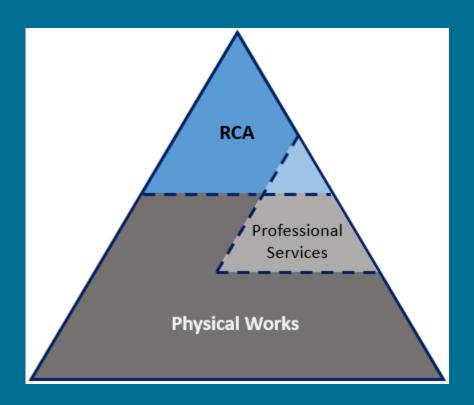


Traditional Model





New Model





	STATUS QUO						PREFERRED OPTION		
	GDC			+	NZTA	=	TOTAL	GDC/NZTA C	ollaboration
Internal Costs	8 FTE's			П	3.3 FTE's		11.3 FTE's	11 F	TE's
Professional Services	7 FTE's				5.6 FTE's		12.7 FTE's	2 FT	E's
Physical Works Area	EASTEDN	NORTHERN	WESTERN		SH 2 & 35		4 Regions	2 Reg	gions URBAN
Kilometres	295	732	867		330		2,224	NORTHERN 943	&WESTERN 1,281
Contracts									
Network and Asset Management	1	1	1		1		4		
Maintainance & Operations	2	2	2		4		10	1	1
Renewals & Rehabilitation (and Prev Maint.)		2			1		3		
Bridge Maintenance	-			1		1	1		
Minor Works, Safety, PT or New Infrastructure	2	2 1			2		5	4	
TOTAL CONTRACTS		14			9		23	7	
Annual Expenditure (\$million)								Conservative	Optimistic
Ops, Mgmt and Admin	\$2.34				\$1.48		\$3.82	\$2.75	\$2.02
Physical Works *	\$23.35 **				\$15.36 +		\$38.71	\$37.24	\$34.68
TOTAL (\$million)		\$25.69			\$16.84		\$42.53	\$39.98	\$36.70

⁺ Status quo and future NZTA physical works includes an increase of \$1.7m to reflect current contract underva

value value	Conservative (\$million)	Optimistic (\$ million)
Annual Savings	\$2.55	\$5.83
Gisborne District Council	\$1.54	\$3.52
Rates Component	\$0.61	\$1.38
NZTA SH's Gisborne	\$1.01	\$2.31
Implementation Costs	-\$0.28	-\$0.23
NPV over 10 Years (@ 8%)	\$16.95	\$43.37

Tairāwhiti Roads



Governance Group

I.e. HNO Senior Staff and State Highway Manager



Governance Group

I.e. Chief Executive; Group Manager Engineering and Works



Management support:

Safety Manager

Project Team Manager

M&O Managers

General Manager appointed by the Governance Group. One of the 11 staff hired by GDC/NZTA.



Business unit jointly governed by NZTA and GDC, with formal 50:50 co-management agreement and cost recovery in place, meeting P&I funding requirements, hosted in Gisborne District Council offices. Unique Branding and Identity to be established.

GISBORNE

Operational Staff:

GISBORNE

Management Support:

managers to support

Other functional

the business unit.

Current positions dis-established, new roles advertised in open market.

Eight staff employed by GDC to join the new joint venture.

Operational Staff:

Three staff hired in

NZ TRANSPORT AGENCY

open job market by NZTA to join the new ioint venture.

Primary Supplier

Output Maintenance Contract Northern Area

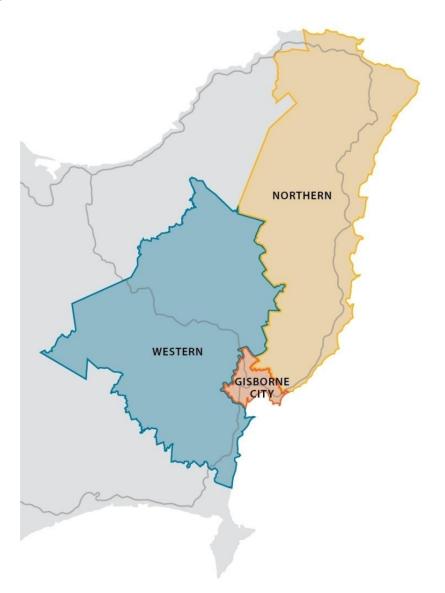
Other Suppliers

E.g. Bridge Consultant

Primary Supplier

Output Maintenance Contract Urban & Western

Existing Council Contract Areas



Existing State Highway Maintenance Area



New OMC Contract Areas



New "Network Outcomes Contract" Areas

Northern

943 km

Western

1284 km

 All activities included – road marking, vegetation control, rehabilitations and resurfacing



What is not included

- Bridge Maintenance
- Passenger transport
- Specialised contracts stock effluent facility
- Property management
- Condition rating
- Specialist advice & engineering solutions

Timeline

- Establish Business Unit July 2013
 - Approval in Principle between Parties
- Business Unit Operational Nov 2013
- February 2015 4 contract areas consolidated into two regions.

Reduce 23 to 7 contracts.



Milestones OMC Contracts

- Information for Tenderers (IFT)
 - Feb 2015
- Tenders close
 - June 2015
- Award contracts
 - October 2015
- Start OMC contracts
 - October 2015



NZTA Approach My Observation

- Significant Change
- Culture
- Commitment to Change
- It is Real
- From the Top
- What's Best for the NZ Network



Where to From Here?


- Opportunities / Challenges
- Move from Adversarial Approach
- Leveraging off Contractor's Skills
- Collaboration
- Alliances/Partnering
- Best Practice Asset Management
- Better Risk Allocation
- Improved Procurement



Involvement with Contractors

- Performance Based Contracts
 - Output Maintenance Contracts (OMC)
- Asset Management Responsibilities
- Innovation
- Working Together
- Doing It Smarter





YES THE TIMES

THEY ARE A-CHANGING

