The economic value of good roads Roads and the nation's export effort

presentation to
LGNZ Transport Summit

Dr Ganesh Nana

Chief Economist

13 March 2014



Brief

- 2012 research study
 - * Transport Futures Economic Evidence
- evaluate the importance of local and regional roads, in comparison to that of state highways, in transporting main commodities from origin source to port of export



Headline result

Getting NZ's main land-based exports to port

requires **1.3 to 1.8 tonne kilometres** use of local and regional roads

for every **1 tonne kilometre** use of state highways



Which exports? annual export values (Jun 2012)

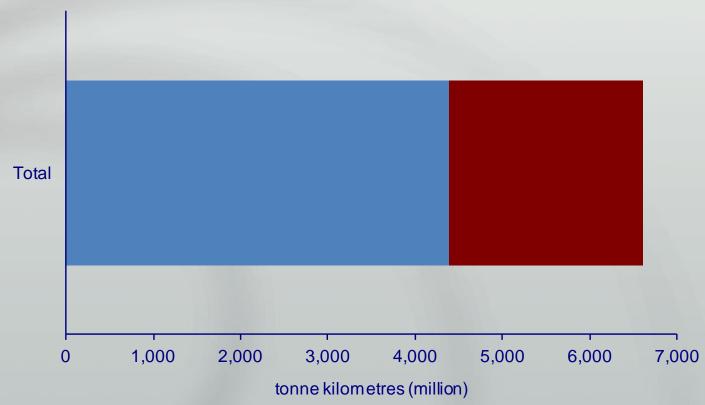
	\$bn	
Dairy	16.3	
Meat	5.5	
Logs & timber	3.3	
Kiwifruit	1.0	
Wine	1.1	
Apples	0.3	
Total of above	27.5	= 62.5% of total merchandise exports
Total merchandise exports	44.0	



Annual road transport task

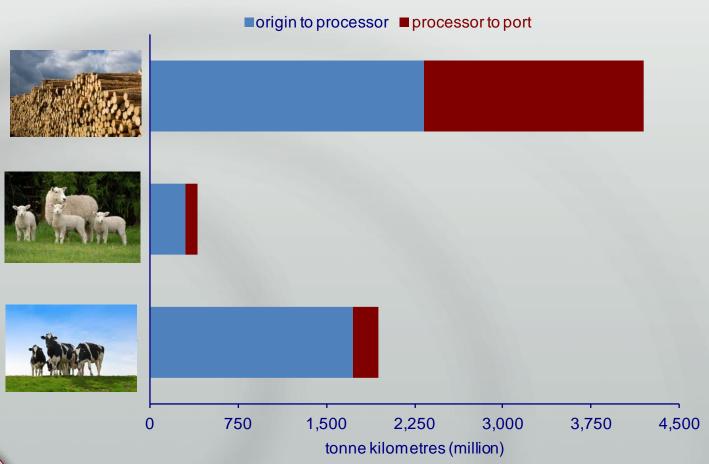
for main land-based exports = 6.6 billion tonne kilometres





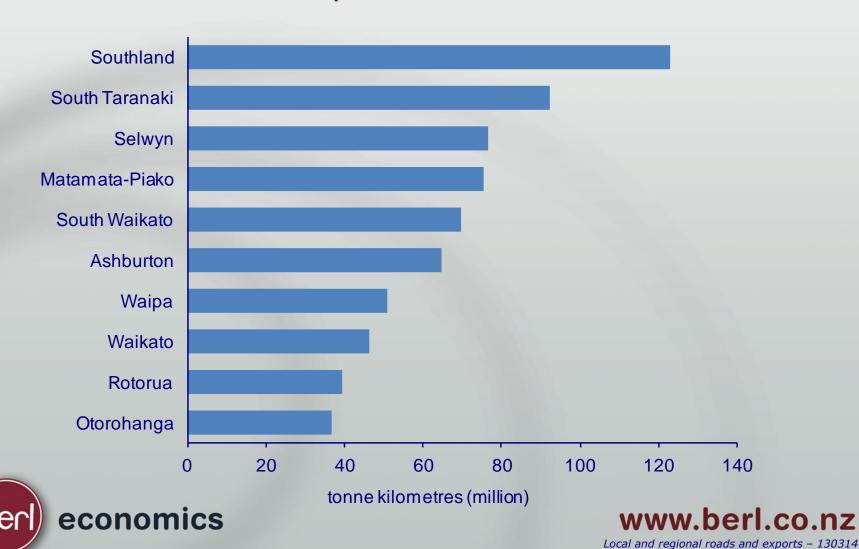


Annual road transport task





Farm-gate to processor milk road transport Top-10 Districts



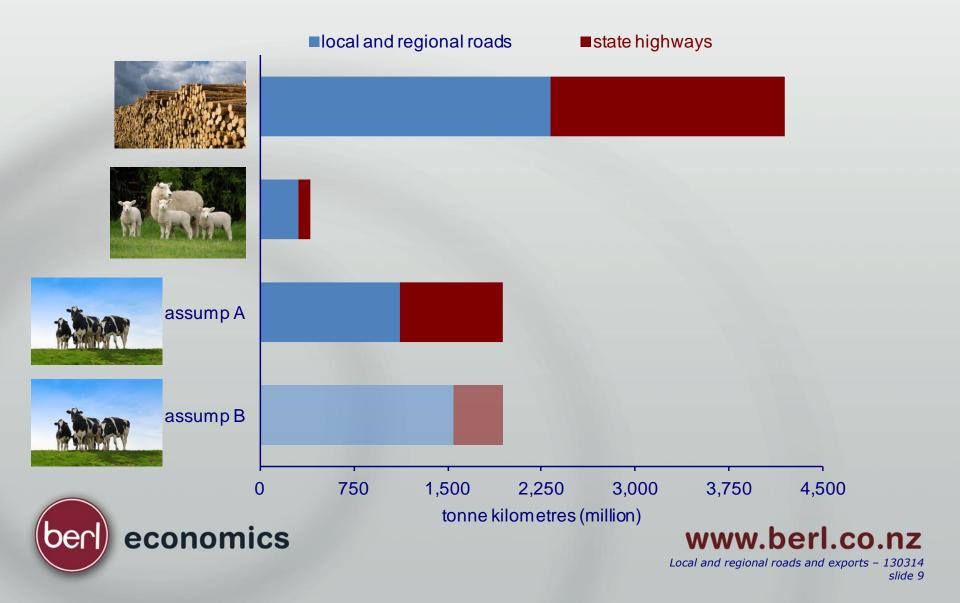
slide 7

Assessing the road transport task

- origin to processor predominantly via local and regional roads except
 - * in absence of precise data, assume for dairy between 10% and 35% of this stage on state highways
- processor to port predominantly via state highways
- exclude from calculations use of rail



Annual road transport task



Annual road transport task for main land-based exports

tonne kilometres (million)

	Local and regional roads	State highways	ratio (local & regional per SH)
Meat	299	107	2.8
Kiwifruit	16	9	1.8
Wine	11	9	1.2
Apples	12	7	1.7
Logs & timber	2,327	1,871	1.2
Dairy	1,121	819	1.4
Total	3,786	2,822	1.3
or if assumption B	4,217	2,391	1.8



Road transport for main land-based exports

This distance on state highways



Means **at least** this much distance is on local and regional roads as well



OR, it might even be up to this much distance on local and regional roads





slide 11